

FEATURES & SPECIFICATIONS

APPLICATION — The SL Series of sign lighters offers an affordable sign lighting option for any sign, store front, walkway or billboard. Energy efficient fluorescent lamps keep energy usage costs down while maintaining maximum light levels.

FEATURES — The fixture is a direct light fixture. It can be mounted in any direction. The fixture is ideal for direct general illumination with no glare and an aesthetically pleasing housing.

CONSTRUCTION — Constructed of extruded aluminum, the weatherproof housings can be rotated over 180°. Provided with a durable acrylic lens.

FINISH — A Super Durable Polyester powder coat finish is electrostatically applied in our state of the art paint facility. Standard colors available: Black, Bronze, US Green, White. Custom colors available upon request.

ELECTRICAL SYSTEM — ETL listed. Suitable for wet locations. Wet location emergency pack must be specified separately. Ballasts are solid-state electronic ≤10% THD, Rapid Start.

MOUNTING — The fixture is provided with two $\frac{1}{2}$ " adjustable knuckles. 30" stand-off brackets are available for wall mounting. Two fixture limit when mounting in a continuously connected row.

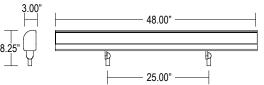












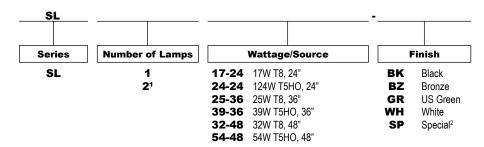
Dimensions shown are for 48" Unit Only. See page two for additional fixture dimensions.

Series	Housing Height	Length & Width
SL	8.25"	48.00" x 3.00"

ORDERING INFORMATION

Choose the bold face options for the appropriate luminaire configuration for your application and enter on the line above each fixture attribute. Accessories may be factory installed, depending on the particular accessory chosen, but still be ordered as a separate line item.

Example: **SL 1 32-48 BZ** (2) 132216



Accessories (Order as separate line items)

 SMSB³
 12" x 1" Mounting Stake (Brass)

 MMSB³
 18" x 1" Mounting Stake (Brass)

 LMSB³
 20" x 2.5" Mounting Stake (Brass)

 LMS²
 20" x 2.5" Mounting Stake (STR 40 PVC)

 LMSZ-BK³
 20" x 2.5" Mounting Stake (Zinc Top Painted Black)

NOTES

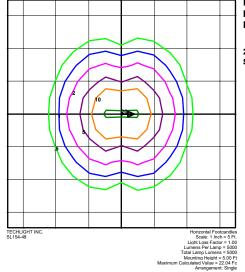
- 1 T8 models are only available in 1 (one) lamp configurations.
- 2 Custom RAL color matching is available. Contact your Techlight sale representative for additional information.
- Bracket Kit consists of two mounting brackets. Must Order 2 (two) per fixture.

SL Sign Lighter

PHOTOMETRICS

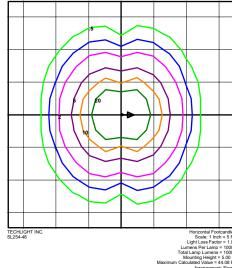
IES INDOOR REPORT PHOTOMETRIC FILE NAME: SL154-48

1 LAMP, 54W T5 HO SIGNLIGHTER




IES INDOOR REPORT PHOTOMETRIC FILE NAME: SL254-48

2 LAMP, 54W T5 HO SIGNLIGHTER



MOUNTING ACCESSORIES

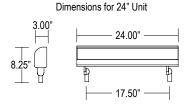


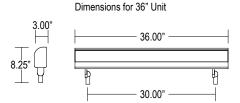


SMSB, MMSB, LMSB, LMS, LMSZ-BK³ 12" x 1", 18" x 1", 20" x 2.5" Mounting Stakes



ADDITIONAL FIXTURE DIMENSIONS





NOTES

- Bracket Kit consists of two mounting brackets.
- 2 Order 2 (two) per fixture.



Techlight, Inc. 2707 Satsuma Drive Dallas, TX, 75229 Phone: 214-350-0591, 800-225-0727, www.techlight.com