

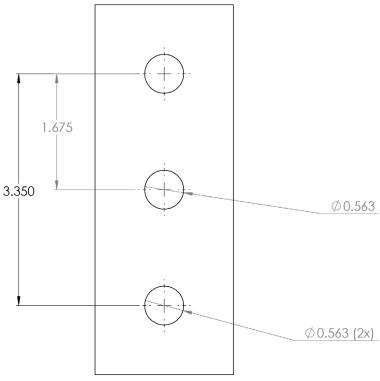
FEATURES & SPECIFICATIONS


APPLICATION — The SSA Straight Arm Mount is designed to mount Techlight light fixtures that are prepped to accept the SSA-S, SSA-M, and SSA straight arms.

CONSTRUCTION — A cast aluminum 2", 8" or 10.75" long horizontal SSA Arm is provided for flixture mounting. Two threaded rods, a nut plate, nuts, and washers.

FINISH — A Super Durable Polyester powder coat finish is electrostatically applied in our state of the art paint facility. Standard colors available: Black, Bronze, US Green, White. Custom colors available upon request.

SSA Drill Measurements



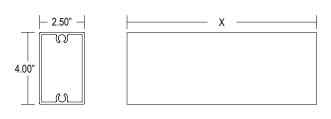






Straight Arm Mounts

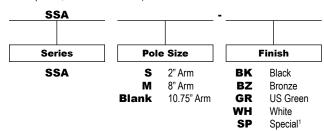




Series	Height	Width	Arm Length (X)
SSA-S	4.00"	2.50"	2.00"
SSA-M	4.00"	2.50"	8.00"
SSA	4.00"	2.50"	10.75"

ORDERING INFORMATION

Choose the bold face options for the appropriate luminaire configuration for your application and enter on the line above each fixture attribute. Accessories may be factory installed, depending on the particular accessory chosen, but still be ordered as a separate line item.



Example: **SSA-BZ**