

FEATURES & SPECIFICATIONS

APPLICATION - The E95V Direct Luminaire is a contemporary styled fixture fit for modern interiors. They are designed to be pendant mounted via a rigid or cord pendant making them adaptable for a number of ceiling types and applications. This fixture is ideal for offices, libraries, schools, etc.

FEATURES - The fixture is a direct light fixture. The fixture is ideal for direct general illumination with no glare and an aesthetically pleasing housing. Provided with a ribbed acrylic lens.

CONSTRUCTION - The housing is constructed of rigid extruded aluminumto provide a light weight load to walls. Fixtures can be individually mounted or installed in a continuous row.

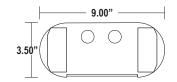
ELECTRICAL SYSTEM - 120/277 volt, 50/60 Hz. 480/347 volt available upon request. Comes standard with instant start electronic ballast for T8 applications.

FINISH - Post painted housing and components with a Lighting White Polyester type paint which has a UV stabilizer included with a 93% reflectivity. Raw steel goes through our custom wash system with a mild solvent and pre treatment "rust inhibitor" before passing through a preheat oven. After the paint is applied the fixture then passes through the cure oven for maximum adhesion. Each fixture is painted to a minimum of 2-3 mil thickness for extra durability.



Catalog Number

Project



Series	Housing Height	Width					
E95V	3.50"	9.00"					

3 Multi-Volt is 120/277V.

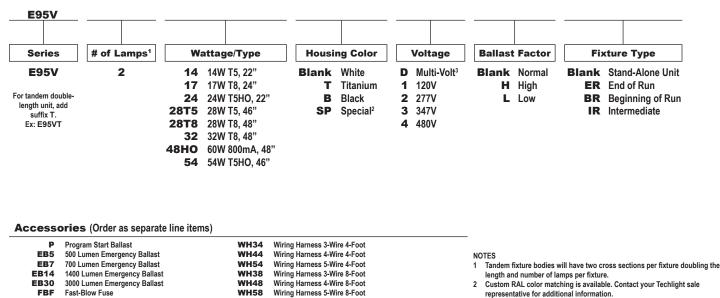
Example: E95V232D

ORDERING INFORMATION

SBF

Slow-Blow Fuse

Choose the bold face options for the appropriate luminaire configuration for your application and enter on the line above each fixture attribute. Accessories may be factory installed, depending on the particular accessory chosen, but still be ordered as a separate line item.



Туре

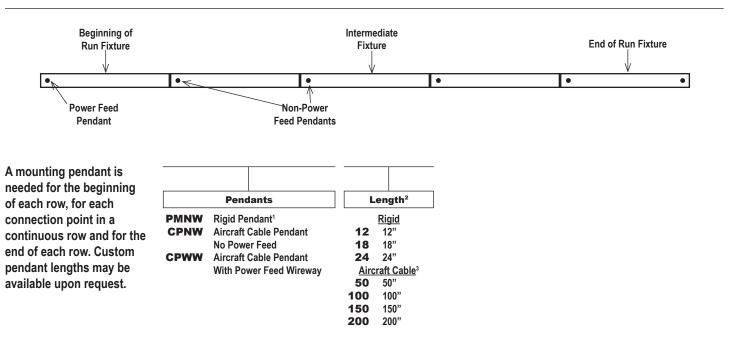
E95V Direct Luminaire

ADDITIONAL ORDERING INFORMATION

To aid in determining the correct bill of material for your order. Please list the row length on the purchase order as such: Row Length = 16 feet

For multiple rows please list out the individual row lengths for each row as such: Row 1 = 16 feet Row 2 = 20 feet

PENDANT ORDERING INFORMATION



TYPICAL ROW CONFIGURATIONS

	Row Length	2'	4'	6'	8'	10'	12'	14'	16'	18'	20'	22'	24'	26'	28'	30'	32'	34'	36'	38'	40'	42'	44'	46'	48'
	2'	1		1		1		1		1		1		1		1		1		1		1		1	
Fixture Length	4'		1	1			1	1			1	1			1	1			1	1			1	1	
Length	8'				1	1	1	1	2	2	2	2	3	3	3	3	4	4	4	4	5	5	5	5	6
Total Pendan	ts Needed	2	2	3	2	3	3	4	3	4	4	5	4	5	5	6	5	6	6	7	6	7	7	8	7

- NOTES
- Rigid pendant may be used as a power feed.
 All pendant lengths are order in inches. Custom lengths available upon . request.
- Aircraft cable pendants may be field cut for custom lengths. Specific lengths available over 200" available upon request. 3

Techlight, Inc. 2707 Satsuma Drive Dallas, TX, 75229 Phone: 214-350-0591, 800-225-0727, Fax: 214-350-9137 www.techlight.com

