

Catalog Number	
Project	Туре

#### **FEATURES & SPECIFICATIONS**

**CONSTRUCTION** — Made with a die cast aluminum housing with stainless steel fasteners. Designed to efficiently operate PAR38 shaped lamps by a socket extension. A high temperature drain plug is provided for uplight applications. A sturdy knuckle mount with locknut is provided for a secure installation. ETL listed

FINISH — A Super Durable Polyester powder coat finish is electrostatically applied in our state of the art paint facility. Standard colors available: Black, Bronze, OD Green, White. Custom colors available upon request.

**OPTICAL SYSTEM** — Beam spreads vary based on the light source and lamp shape chosen. Standard shields include an up shield with a convex clear tempered glass lens and an open down shield. Various additional shield and lens assemblies are available for custom applications.

**ELECTRICAL SYSTEM** — A SPD (Surge Protection Device) is embedded within the base of this bullet and provides additional protection to the luminaire against surges according to ANSI C136.2. 90-305 Vac Input voltage. 15 kA Maximum surge current = 15,000 Amps and 10kA nominal surge current = 10,000 Amps (15 strikes) using industry standard 8/20 µSec wave. Up maximum clamped voltage is 2000V. Operating temperature -40°C to +50°C. High temp, flameproof plastic enclosure; 85°C maximum ambient temperature. Fixture operates at 120V input voltage. Nominal open circuit current .25 to .42 amps. A 30 or 50 watt LED source provides approximately 2353 to 3680 (CW) Lumens of light. System is compatible with the use of a rotary TRIAC Dimmer. Each fixture comes with a medium base porcelain 4KV rated socket.

## PDR SERIES

## Large R40 Bullet w/Surge Protection Device



MOUNTING — Comes standard with a 1/2" threaded knuckle mount, fully adjustable swivel arm, and locking teeth. The fixture can be mounted directly to the ballast enclosure, or it can be remote mounted using a Techlight mounting accessory.

#### ORDERING INFORMATION

000040

Choose the bold face options for the appropriate luminaire configuration for your application and enter on the line above each fixture attribute. Accessories may be factory installed, depending on the particular accessory chosen, but still be ordered as a separate line item.

#### EXAMPLE:

### SPDR40 S8DN BZ

SPDR40		
SERIES	SHIELD <sup>1</sup>	FINISH
S8DN = Down Shield (S8)		BZ = Bronze
	S9UP = Up Shield with convex lens and molded silicone gasket (S9)	BK = Black
	S10 = Down Shield Statue/Spot/Tube (S10)	GR = US Green
	<b>\$10U</b> = Up Shield Statue/Spot/Tube with convex lens and molded silicone gasket (\$10U)	WH = White
	<b>S10-P</b> <sup>1</sup> = Premium Tube Lens and molded silicone gaske (S10-P)	<b>ODG</b> = Olive Drab Green
	S11DN = Down Tree Trunk Shield (S11)	SP <sup>2</sup> = Special
	S12DN = Down Shield with Ring (S12)	
	S33DN = Down Shield with Lens and molded silicone gaske (S33)	
	S9-CA = Die cast aluminum up shield with convex lens and molded silicone gasket (S9-CA)	

#### **NOTES**

- 1 = Premium shields are designed to allow debris to wash free in an up light position.
- 2 = Custom RAL color matching is available. Contact your sales representative for additional info.
- 3 = XX could be 27 = 2700K, 30 = 3000K, 40 = 4000K, 65 = 6500K or GR = Green Lens. See **LUV Series** specification sheet for
- 4 = XX could be 30 = 3000K, 40 = 4000K, 65 = 6500K or MVS = Moonlight. See ALUMA-LUX specification sheet for details.

#### ACCESSORIES (Order as separate line items)

\$82 Honeycomb Louver TLSBBJB Brass Junction Box TLHB800RCH Digital Timer

#### **LAMPS**

B01GL	Tree Base With Ground Lug	LUVPAR3820WXXK <sup>3</sup>	LED 20W PAR38
B02	1/2" Conduit Base	ALUMAPAR3820WxxK <sup>4</sup>	LED 20W PAR38
B03	3-Hole Round Cover		
B06	Brass Tree Base		
B10	1/2" Hub With Ground		
B16-12	Palm Tree Base With 12' Strap		
SMSB	12" X 1" MOUNTING STAKE (Brass)		
MMSB	18" X 1" MOUNTING STAKE (Brass)		
LMSB	20" X 2.5" MOUNTING STAKE (Brass)		
LMS	20" X 2.5" MOUNTING STAKE (SCH 40 PVC)		







LMSZ-BK 20" X 2.5" MOUNTING STAKE (Zinc Top Painted Black)

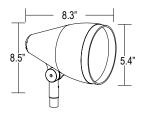
PSJ163 16 Gauge 3 Strand Lead Wire (Color Coded) Per Linear Foot

www.techlight.com

## $\supset$ $\square$ $\sqcap$ $\dashv$ $\square$ Bullet and PAR Lamp Combo

## **AVAILABLE FIXTURE DIMENSIONS**

Dimensions shown are for fixture bodies only. Mounting options must be ordered separately.



#### **ACCESSORIES**

#### **S80** Honeycomb Louver



## TLHB800RCH



## PSJ163

16 Gauge 3 Strand Lead Wire



#### **MOUNTING ACCESSORIES**

B01GL Tree Base with Ground Lug





**B**06

1/2" Conduit Base



**B10** 1/2" Hub with Ground



4" Round 3 Hole Cover



B16-12 Palm Tree Base with 12' Strap



**TLSBBJB** 



SMSB. MMSB

12" x 1" Mounting Stake (Brass) 18" x 1" Mounting Stake (Brass)



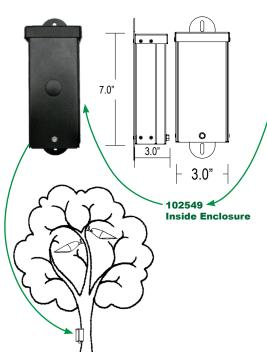
LMSB, LMS, LMSZ-BK

20" x 2.5" Mounting Stake (Brass) 20" x 2.5" Mounting Stake (SCH 40 PVC) 20" x 2.5" Mounting Stake (Zinc Top Painted Black)



### **SURGE PROTECTION DEVICE**

FSPENCA277V - 10kA surge protector device (102549) with aluminum enclosure

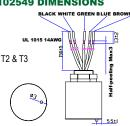


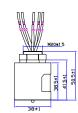
## 102549 - 10kA Surge Protective Device



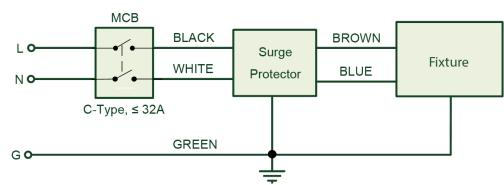
- 90-305 Vac Working Input Voltage
- 15 kA Maximum, 10 kA Nominal (15 strikes) Surge Current Rating Using Industry Standard 8/20us Wave
- UL1449 Type 4, EN 61643-11 Surge Protective Devices T2 & T3
- IEEE C62.41.2 Location Category C High
- High Temperature, 85C Maximum Ambient
- Flameproof Plastic Enclosure
- Compatible with Inventronics LED Drivers
- "Series" Wiring Configuration

#### **102549 DIMENSIONS**





#### **102549 WIRING DIAGRAM (IN SERIES)**



**WARNING:** Maintenance performed including the replacement of LED bricks while power is still supplied to the luminaire may result in system failures and will void the warranty.



# SPDR40 Bullet and PAR Lamp Combo

#### **SHIELDS**

