

FEATURES & SPECIFICATIONS

APPLICATION — The WMSSA Straight Arm Wall Mount Adaptor is designed to mount Techlight light fixtures that are prepped to accept the SSA-S, SSA-M, and SSA straight arms.

CONSTRUCTION — The heavy duty wall bracket is constructed of 8" square aluminum plate. A 2", 8" or 10.75" long horizontal SSAArm is provided for flixture mounting. The 8" \times 8" mounting plate has 6 bolt holes for secure mounting. Mounting hardward provided by others.

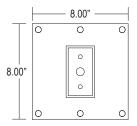
FINISH — A Super Durable Polyester powder coat finish is electrostatically applied in our state of the art paint facility. Standard colors available: Black, Bronze, US Green, White. Custom colors available upon request.

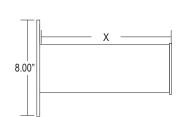
Catalog Number	
Project	Туре



SSA Straight Arm Wall Mount Adaptor WMSSA



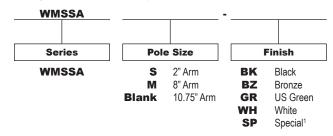




Series	Plate Size	Arm Length (X)
WMSSA-S	8.00" x 8.00"	2.00"
WMSSA-M	8.00" x 8.00"	8.00"
WMSSA	8.00" x 8.00"	10.75"

ORDERING INFORMATION

Choose the bold face options for the appropriate luminaire configuration for your application and enter on the line above each fixture attribute. Accessories may be factory installed, depending on the particular accessory chosen, but still be ordered as a separate line item.



Example: WMH-BZ